

Parent Phonic Information Presentation





Aims

- To share how phonics is taught.
- To develop parents' confidence in helping their children with phonics and reading
- To teach the basics of phonics and some useful phonics terms
- · To outline the different stages in phonic development
- To show examples of activities and resources we use to teach phonics
- · To give parents an opportunity to ask questions






- Phonics is about teaching children to use letter sounds ('phonemes') to read and spell.
- It is split into 'phases'. Children are expected to complete Phase 1 by the end of the Autumn Term and be working towards completing Phase 2 by the end of the Summer.
- Today we are looking at ways to help your child to secure
 Phase 1 and to progress securely through Phase 2.



- Daily Phonics
 Every day the children have 20 minute sessions of phonics.
- Fast paced approach
- · Lessons encompass a range of games, songs and rhymes
- ·We use the Letters and Sounds planning document to support the teaching of phonics and Jolly Phonics.
- ·There are 6 phonics phases which the children work through at their own pace

Phonic terms your child will learn at school

- Phonemes: The smallest units of sound that are found within a word
- · Grapheme: The spelling of the sound e.g. Th
- · Diagraph: Two letters that make one sound when read
- · CVC: Stands for consonant, vowel, consonant.
- · Segmenting is breaking up a word into its sounds.
- Blending: Putting the sounds together to read a word
- · Tricky words: Words that cannot easily be decoded.



Phase 1: Getting ready for phonics

- 1. Tuning into sounds
- 2. Listening and remembering sounds
- 3. Talking about sounds

Music and movement


Rhythm and rhyme

Sound effects

Speaking and listening skills

The activities in phase 1 help children to:

- ·Listen carefully
- ·Build their vocabulary
- ·Speak confidently to their friends and teachers
- ·Hear individual 'phonemes' (sounds)
- To say phonemes in order and use all the phonemes in a word- e.g. yes rather than yeh
- •To break up words into phonemes be able to say c-oat for coat.



Phase 2: Learning phonemes to read and

write simple words

· Children will learn their first 19 phonemes:

```
Set 1: s a t p Set 2: i n m d

Set 3: g o c k Set 4: ck (as in duck) e u r

Set 5: h b l f ff (as in puff) ll (as in hill)

ss (as in hiss)
```

 They will use these phonemes to read and spell simple "consonant-vowel-consonant" (CVC) words:

sat, tap, dig, duck, rug, puff, hill, hiss

All these words contain 3 phonemes.

Phase 2



Jolly Phonics

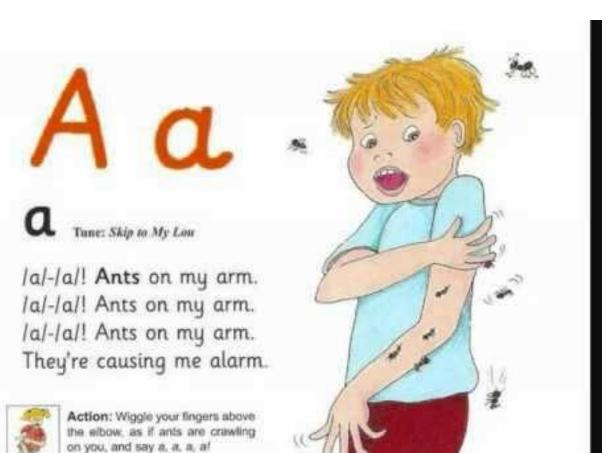
Each letter has a story, a song and an action.

Children are taught to pronounce the phoneme properly

We have already learned

s a t p i n


The song and actions are sent home every Monday.



Saying the sounds

 Sounds should be articulated clearly and precisely.






Phonics Words

Your children will learn to use the term:

Blending

· Children need to be able to hear the separate sounds in a word and then blend them together to Say the whole word.




```
Blending
/b/ /e/ /d/ = bed
/t/ /i/ /n/ = tin
/m//u//g/=mug
```


Phonics Words

Your children will learn to use the term:

Segmenting

· Children need to be able to hear a whole word and Say every sound that they hear.





```
Segmenting
      /b/ /e/ /d/
bed =
       /t/ /i/ /n/
tin=
      /m//u//g/
mug=
```

Handwriting

 When each new sound is introduced the correct formation of each letter is modelled and opportunities to practice that letter are given.

 You can support this at home by providing lots of opportunities to practice letter formation for example- Letterjoin, chalk, dough,
 Dencils etc


How can I help at home?

Oral blending: the robot game

Children need to practise hearing a series of spoken sounds and merging them together to make a word.

For example, you say 'b-u-s', and your child says 'bus'.


"What's in the box?" is a great game for practising this skill.



Is there anything I can do at home?



yes



Helping at Home

- Reading books that come home as well as accessing Bug Club Phonic books.
- Spell out loud games.
- Spot phonemes in the environment;
- · Access some online games.

Fing our phonic songs with the actions

Useful sites

You tube- Jolly Phonics songs

www.phonicsplay.co.uk

Cheebies - Alphablocks



http://www.topmarks.co.uk/Interactive.aspx?cat=38



Don't forget...

Learning to read should be fun for both children and parents.



